Hanwha Solar



Five Key Features

- Guaranteed quality: 12 year product warranty, 25 year linear performance warranty*
- Excellent efficiency: Module peak power up to 260W
- Predictable output: Positive power sorting of 0 to +5W
- Robust design: Module certified to withstand high snow loads, up to 5400Pa **
- Long term responsibility: Free module recycling in PV Cycle member countries
- * Please refer to Hanwha Solar Product Warranty for details.
- **Please refer to Hanwha Solar module Installation Guide.

Quality and Environmental Certificates

- ISO 9001 quality standards and ISO 14001 environmental standards
- OHSAS 18001 occupational health and safety standards
- Tested according to IEC 61215 and IEC 61730 Class A
- Conformity to CE





About Hanwha Solar

Hanwha Solar is a vertically integrated manufacturer of photovoltaic modules designed to meet the needs of the global energy consumer.

- High reliability, guaranteed quality, and excellent cost-efficiency due to vertically integrated production and control of the supply chain
- Optimization of product performance and manufacturing processes through a strong commitment to research and development
- Global presence throughout Europe, North America, and Asia, offering regional technical and sales support



HSL60 | Mono Black Diamond

Electrical Characteristics

Electrical Characteristics at Standard Test Conditions (STC)

Power Class	235 W	240 W	245 W	250 W	255 W	260 W
Maximum Power (P _{max})	235 W	240 W	245 W	250 W	255 W	260 W
Open Circuit Voltage (V _{oc})	36.6 V	36.8 V	37.0 V	37.2 V	37.4 V	37.6 V
Short Circuit Current (I _{sc})	8.45 A	8.52 A	8.60 A	8.70 A	8.82 A	8.90 A
Voltage at Maximum Power (V _{mpp})	30.0 V	30.2 V	30.4 V	30.5 V	30.7 V	30.9 V
Current at Maximum Power (I _{mpp})	7.84 A	7.95 A	8.06 A	8.20 A	8.32 A	8.41 A
Module Efficiency (%)	14.2 %	14.5 %	14.8 %	15.1 %	15.4 %	15.7 %
Cell Efficiency (%)	16.4 %	16.8 %	17.1 %	17.4 %	17.8 %	18.2 %

 $P_{max}V_{ocr}\,I_{scr}\,V_{mpp'}\,\text{and}\,I_{mpp}\,\text{tested at Standard Testing Conditions (STC)}\,\text{defined as irradiance of }1000\,\text{W/m}^2\,\text{at AM }1.5\,\text{solar spectrum and}$ a temperature 25 \pm 2 °C.

. Electrical Characteristics: measurement tolerance of \pm 3 %.

Temperature Characteristics

Normal Operating Cell Temperature (NOCT)	45°C± 3 °C	
Temperature Coefficients of P	- 0.45 %/°C	
Temperature Coefficients of V	- 0.34 %/°C	
Temperature Coefficients of I	+ 0.03 %/°C	

Maximum Ratings

Maximum System Voltage	1000 V (IEC)	
Series Fuse Rating	15 A	
Maximum Reverse Current	Series fuse rating multiplied by 1.35	

Mechanical Characteristics

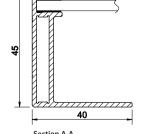
Dimensions	1652mm × 1000mm × 45 mm
Weight	20±0.5kg
Frame	Aluminum-alloy
Front	Tempered glass
Encapsulant	EVA
Back	Composite sheet
Cell Technology	Monocrystalline
Cell Size	156mm × 156 mm (6 in × 6 in)
Number of Cells (Pcs)	60 (6 × 10)
Junction Box	Protection class IP67, with bypass-diode
Output Cables	Solar cable: 4 mm ² ; length: 900 mm
Connector	Amphenol H4

System Design

Operating Temperature	– 40 °C to +85 °C		
Hail Safety Impact Velocity	25mm at 23m/s		
Fire Safety Classification	Class C		
Static Load Wind/Snow	2400 Pa/5400 Pa		

Packaging and Storage

Storage Temperature	– 40 °C to +85 °C	
Packaging Configuration	22 pieces per pallet	
Loading Capacity (40 ft. Container)	572 pieces	



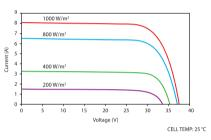
Nomenclature

Full product name: HSL60M6-HA-1-xxxB xxx represents the power class

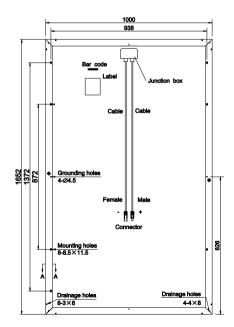
Performance at Low Irradiance:

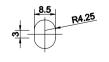
The typical relative change in module efficiency at an irradiance of 200 W / m² in relation to 1000 W / m² (both at 25°C and AM 1.5 spectrum) is less than 5%.

Various Irradiance Levels



Basic Design





Mounting holes







Drainage holes

